

63SPD100A

Technical Data Data Sheet N1994, Rev. -



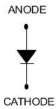
Power Surface Mount Schottky Rectifier (100V, 60Amp)



Features

- 175 °C T_J operation
- Low forward voltage drop
- High surge capacities
- High frequency operation
- Guaranteed reverse avalanche capability
- Low profile surface mount package
- This is a Pb Free Device
- All SMC parts are traceable to the wafer lot
- Additional testing can be offered upon request

Schematic & Pin Configuration



Applications

- Switching power supply
- Redundant power subsystems
- Reverse battery protection
- Converters
- Many other high current AC/DC power supplies

Maximum Ratings:

Characteristics	Symbol	Condition	Max.	Units
Peak Repetitive Reverse Voltage Working Peak Reverse Voltage DC Blocking Voltage	V _{RRM} V _{RWM} V _R	-	100	V
Average Rectified Forward Current	I _{F (AV)}	50% duty cycle @Tc =116°C, rectangular wave form	60	А
Peak One Cycle Non-Repetitive Surge Current	I _{FSM}	8.3 ms, half Sine pulse	860	А
Non-Repetitive Avalanche Energy	E _{AS}	TJ=25℃,I _{AS} =0.75A, L=40 mH	11.25	mJ
Repetitive Avalanche Current	lar	I_{AS} decaying linearly to 0 in 1 μ sec Frequency limited by T_J max. V_A=1.5 \timesV_R	0.75	A

• China - Germany - Korea - Singapore - United States •

http://www.smc-diodes.com - sales@ smc-diodes.com •



Technical Data Data Sheet N1994, Rev. -

Electrical Characteristics:

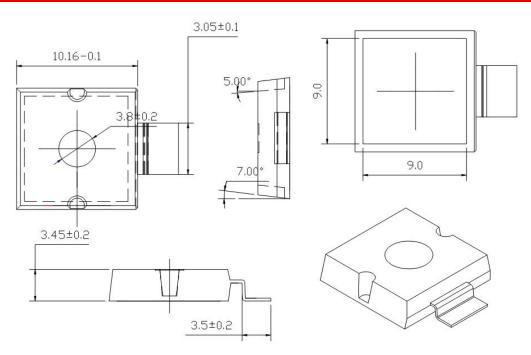
Characteristics	Symbol	Condition	Тур.	Max.	Units
Forward Voltage Drop *	V _{F1}	@ 60A, Pulse, T _J = 25 °C	0.79	0.87	V
	V _{F2}	@ 60A, Pulse, T _J = 125 °C	0.65	0.72	V
Reverse Current*	I _{R1}	$@V_R = rated V_R$, Pulse, T _J = 25 °C	0.001	1.0	mA
	I _{R2}	$@V_R = rated V_R$, Pulse, T _J = 125 °C	0.6	24.0	mA
Junction Capacitance	Ст	@V _R = 5V, T _C = 25 °C f _{SIG} = 1MHz	1200	1500	pF
Voltage Rate of Change	dv/dt	-	-	10,000	V/µs

Pulse width < 300 μ s, duty cycle < 2%

Thermal-Mechanical Specifications:

Characteristics	Symbol	Condition	Specification	Units
Junction Temperature	TJ	-	-55 to +175	°C
Storage Temperature	T _{stg}	-	-55 to +175	°C
Typical Thermal Resistance Junction to Case	$R_{ ext{ heta}JC}$	DC operation	0.37	°C/W
Approximate Weight	wt	-	1.1	g

Mechanical Dimensions Mini SPD-4(Millimeters)



China - Germany - Korea - Singapore - United States http://www.smc-diodes.com - sales@ smc-diodes.com -

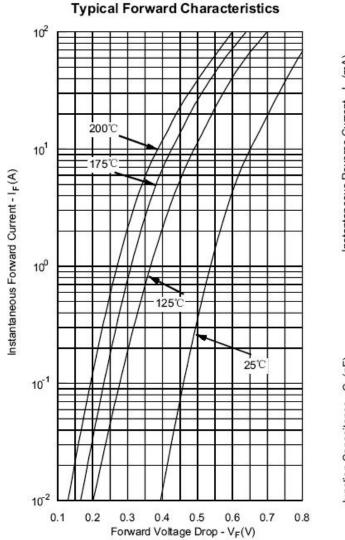
63SPD100A





Technical Data Data Sheet N1994, Rev. -

Ratings and Characteristics Curves

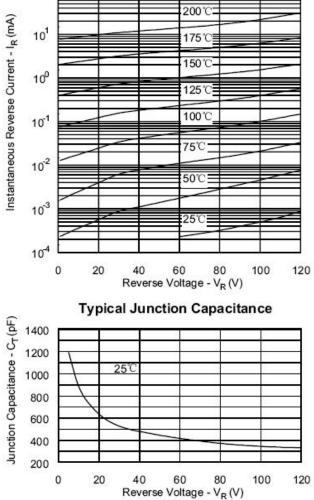


Ordering Information

Device	Package	Plating	Shipping
63SPD100A	Mini SPD-4 (Pb-Free)	Pure Sn	64pcs/bag

For information on tape and reel specifications, including part orientation and tape sizes, please refer to our tape and reel packaging specification. 63SPD100A





Typical Reverse Characteristics

10²

63SPD100A

Marking Diagram

China - Germany - Korea - Singapore - United States http://www.smc-diodes.com - sales@ smc-diodes.com -

⁶³SPD100A = Part Number

Cautions: Molding resin Epoxy resin UL:94V-0



Technical Data Data Sheet N1994, Rev. -





DISCLAIMER:

1- The information given herein, including the specifications and dimensions, is subject to change without prior notice to improve product characteristics. Before ordering, purchasers are advised to contact the SMC Diode Solutions sales department for the latest version of the datasheet(s).

2- In cases where extremely high reliability is required (such as use in nuclear power control, aerospace and aviation, traffic equipment, medical equipment, and safety equipment), safety should be ensured by using semiconductor devices that feature assured safety or by means of users' fail-safe precautions or other arrangement.

3- In no event shall SMC Diode Solutions be liable for any damages that may result from an accident or any other cause during operation of the user's units according to the datasheet(s). SMC Diode Solution assumes no responsibility for any intellectual property claims or any other problems that may result from applications of information, products or circuits described in the datasheets.
 4- In no event shall SMC Diode Solutions be liable for any failure in a semiconductor device or any secondary damage resulting from use

at a value exceeding the absolute maximum rating.

5- No license is granted by the datasheet(s) under any patents or other rights of any third party or SMC Diode Solutions.
6- The datasheet(s) may not be reproduced or duplicated, in any form, in whole or part, without the expressed written permission of SMC Diode Solutions.

7- The products (technologies) described in the datasheet(s) are not to be provided to any party whose purpose in their application will hinder maintenance of international peace and safety nor are they to be applied to that purpose by their direct purchasers or any third party. When exporting these products (technologies), the necessary procedures are to be taken in accordance with related laws and regulations..

http://www.smc-diodes.com - sales@ smc-diodes.com •