NOTES:

I. MATERIALS AND FINISHES:

BODY, SLEEVE, -BRASS, GOLD PLATING
RETAINING RING - BRASS, NICKEL PLATING
CONTACT - BERYLLYIUM COPPER, GOLD PLATING
INSULATOR - PTFE

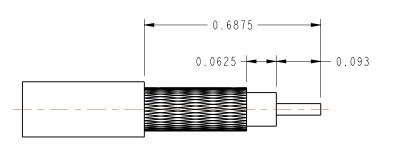
2> SHOWS CABLE ENTRY DIMENSIONS

3. PACKAGING:
A. QUANTITY: SINGLE PACK
B. MARKING: BAG TO BE MARKED
"AMPHENOLRF, 27-I, AND DATE CODE"

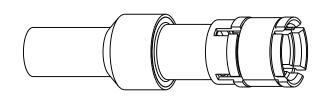
THIRD ANGLE PROJ. 🕀 🖯

| REV | DESCRIPTION | DATE | ECO | APPR |
|-----|---------------------------------|-----------|-------|-----------|
| J | REDRAWN -UPDATED PER EPA 862156 | 09-Sep-65 | 12485 | S.P. |
| T | REVISED NOTE 6 | 06-May-91 | 30546 | V.T./B.R. |
| U | SEE SHEET I | 10/13/11 | 48761 | HR |

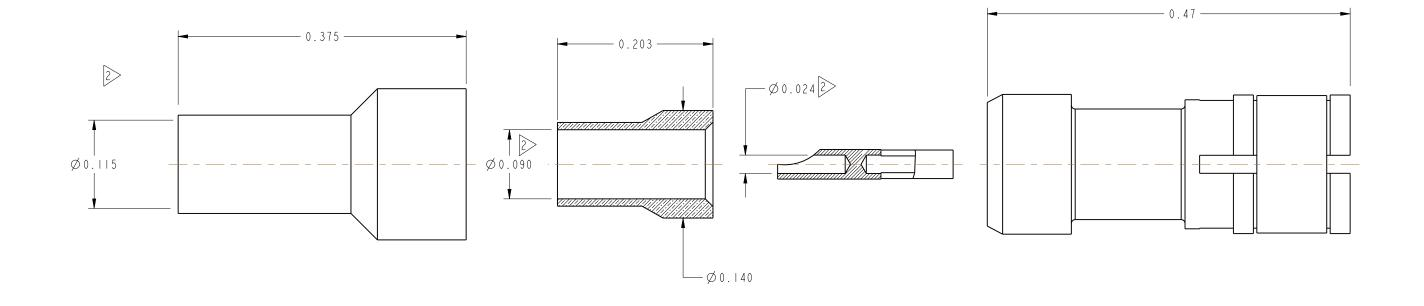
REVISIONS



RECOMMENDED CABLE STRIPPING DIMENSIONS



SCALE 4.000



CUSTOMER OUTLINE DRAWING

ALL OTHER SHEETS ARE FOR INTERNAL USE ONLY

PART NO.27-1

| UNLESS OTHERWISE SPECIFIED, DIMENSIONS ARE IN INCHES AND TOLERANCES ARE: 2 PLACE DECIMAL 3 PLACE DECIMAL ANGLES ±.015 (0,381 mm) ±.005 (0,127 mm) ± 1° | MATERIAL SEE NOTES | DRAWN HARI R | D A T E 26 - A u g - 11 |
|---|------------------------------|------------------------|----------------------------|
| NOTICE - These drawings, specifications, or other data (I) are, and remain the property of Amphenol corp. (2) must be returned upon request; and (3) are confidential and not to be disclosed to any person other than those to whom they | | ENGINEER | DATE |
| not to be regarded by implication or otherwise in any manner licensing, granting | REFERENCE AND | APPROVED K. CAPOZZI | DATE 9/28/11 |
| | CONFIGURATION LEVEL: In Work | CAD FILE | |

| DRAWN HARI R | DATE 26-Aug-11 | IIIILE Asse |
|-------------------|-------------------|----------------|
| ENGINEER | DATE | SMB, |
| APPROVED | DATE | |
| K. CAPOZZI | 9/28/11 | SCALE: 8.0:1 |
| CAD FILE | | DWG |
| 1 | | |

| ASSEMB SMB,PL | | OHM |
|------------------|---------|------|
| SCALE: 8.0:1.0 | SHEET 2 | OF 2 |
| DWG SIZE | | REV |

| | Amphenol RF |
|---|--------------------|
| | www.amphenolrf.com |
| _ | DRAWING NO.27-I |
| | ITEM NO.27-I |