

STRADA-SQ-CY

Beam for canopy lighting with batwing light distribution. Suitable for symmetrical tunnel lighting. Version with location pins. Assembly with installation tape.

TECHNICAL SPECIFICATIONS:

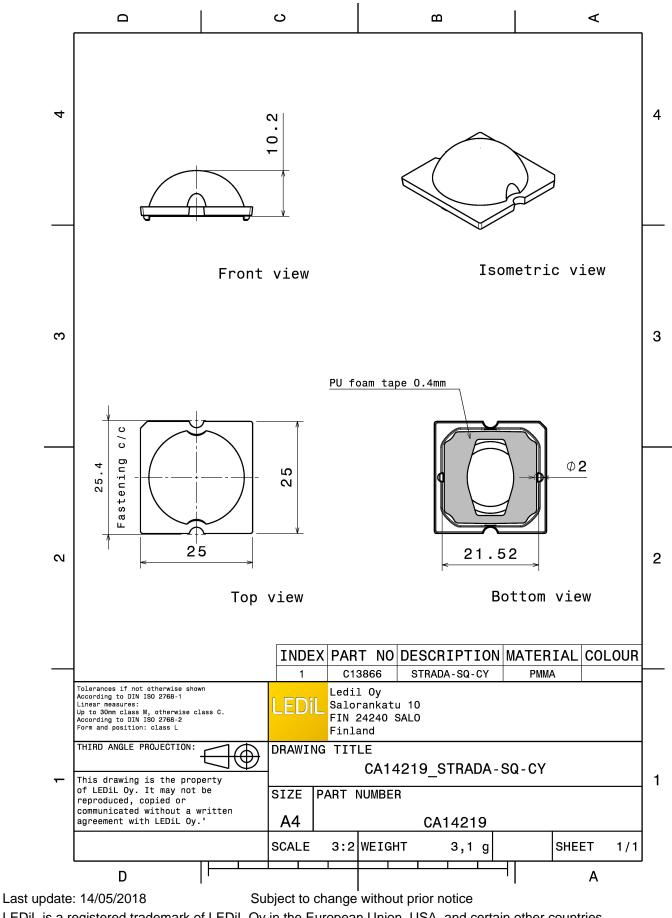
Dimensions	25x25 mm
Height	10.1 mm
Fastening	tape, pin, screw
Colour	clear
Box size	480 x 280 x 300 mm
Box weight	7.8 kg
Quantity in Box	2058 pcs
ROHS compliant	yes 🛈



MATERIAL SPECIFICATIONS:

Component STRADA-SQ-CY ROSE-TAPE **Type** Lens Tape **Material** PMMA PU tape **Colour** clear black





2/8

LEDiL is a registered trademark of LEDiL Oy in the European Union, USA, and certain other countries.

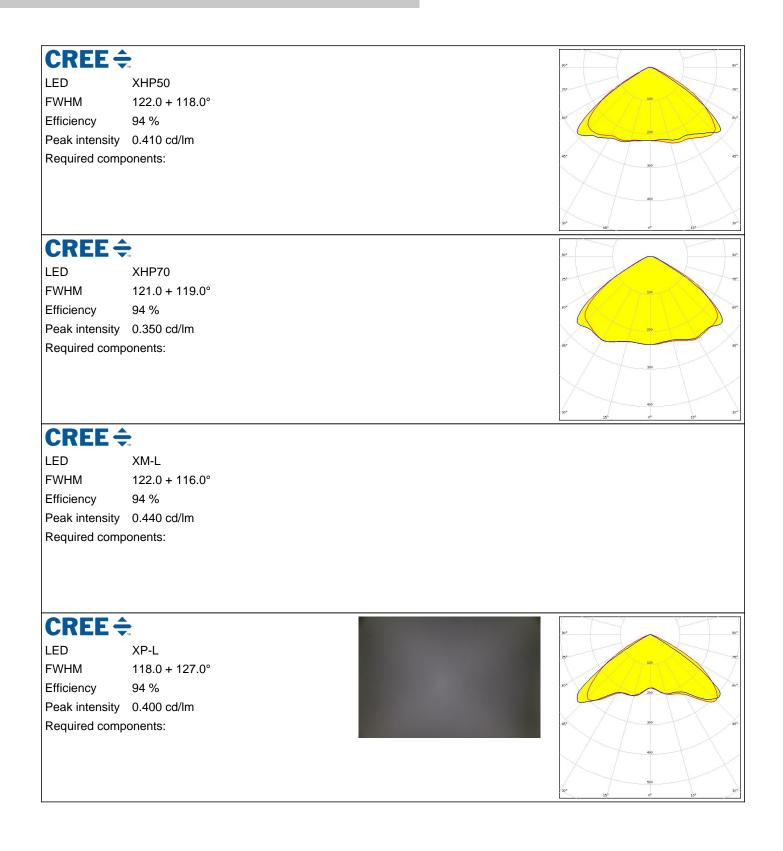


PHOTOMETRIC DATA (MEASURED):

CITIZE	N		50°
LED	PSL440		
FWHM	119.0 + 113.0°		200
Efficiency	94 %		50°
Peak intensity	0.440 cd/lm		
Required comp			467 300
			400
			30* 590
CITIZE	N		13 ⁵ 0 ⁶ 13 ⁵
LED	PSL445		5°*
FWHM	112.0°		759
Efficiency	94 %		5.0*
Peak intensity			
Required comp			57
rtequired comp	onoma.		
CREE \$	•		30° 23° 0° 23°
	MHD-E/G		
FWHM	117.0 + 115.0° 94 %		
Efficiency Peak intensity			
Required comp	onents:		
CREE ÷	M		
LED	MK-R		
FWHM	118.0 + 115.0°		
Efficiency	94 %		
Peak intensity			
Required comp	onents:		

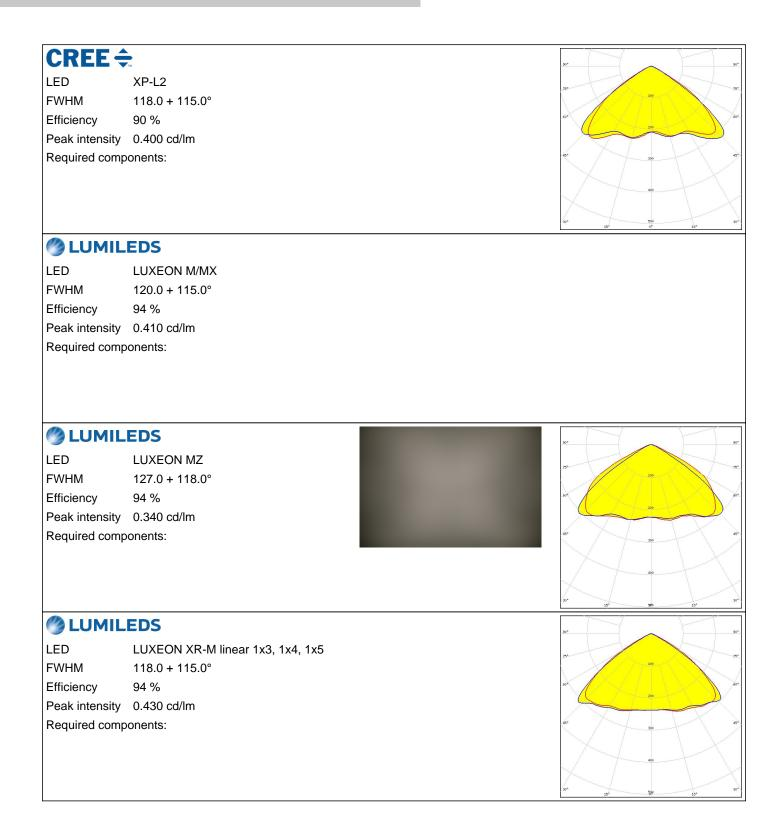


PHOTOMETRIC DATA (MEASURED):





PHOTOMETRIC DATA (MEASURED):

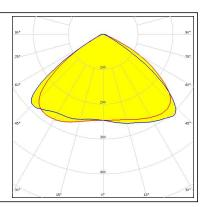




PHOTOMETRIC DATA (MEASURED):

OSRAM Opto Semiconductors

LEDDuris S10FWHM116.0 + 113.0°Efficiency93 %Peak intensity0.400 cd/lmRequired components:





PHOTOMETRIC DATA (SIMULATED):

CREE 🚖		
	XHP50.2	90°
FWHM	101.0 + 107.0°	75° 775
Efficiency	94 %	50 60
Peak intensity	0.390 cd/lm	
Required compor	ents:	40° 300 400 20° 10° 10° 10° 20° 20°
	DS	80, 80,
LED	LUXEON M/MX	
FWHM	97.0 + 106.0°	
Efficiency	88 %	er en
Peak intensity	0.380 cd/lm	
Required compor	ents:	erer
Undefined Man	ufacturer: Protective Plate, Glass	
OSRAM Opto Semiconductors		20.
LED	OSCONIQ P 7070	
FWHM	115.0°	200
Efficiency	92 %	eix fin
Peak intensity	0.460 cd/lm	
Required compor	ents:	



GENERAL INFORMATION:

NOTE: The typical beam angle will be changed by different color, chip size and chip position tolerance. The typical total beam angle is the full angle measured where the luminous intensity is half of the peak value.

MATERIALS:

As part of our continuous research and improvement processes, and to ensure the best possible quality and availability of our products, LEDiL reserves the right to change material grades without notice.

PRODUCT DATA USER AGREEMENT AND DISCLAIMER:

The measured data in the provided downloadable LEDiL Product Datasheets and Mechanical 2D-Drawings is rounded and provided as reference for planning. LEDiL Oy's optical specifications have been verified by conducting performance testing of the products in accordance with the company's quality system. The reported data are averaged results of multiple measurements with typical variation. LEDiL Oy reserves the right to without prior notification make changes and improvements to its products.

LEDiL Oy assumes neither warranty, nor guarantee nor any other liability of any kind for the contents and correctness of the provided data. The provided data has been generated with highest diligence but the provided data may in reality not represent the complete possible variation range of all intrinsic parameters. Therefore, in certain cases a deviation from the provided data could occur.

LEDiL Oy reserves the right to undertake technical changes of its products without further notification which could lead to changes in the provided data. LEDiL Oy assumes no liability of any kind for the possible deviation from any provided data or any other damage resulting from the usage of the provided data.

The user agrees to this disclaimer and user agreement with the download or usage of the provided files.

LEDIL Oy

Joensuunkatu 13 FI-24240 SALO Finland

LEDiL Inc.

228 West Page Street Suite D Sycamore IL 60178 USA

Local sales and technical support www.ledil.com/ where_to_buy

Shipping locations Salo, Finland Hong Kong, China

Distribution Partners www.ledil.com/ where_to_buy